## Know Cancer's Next Move

# Treat with confidence

## Signatera™

Personalized tumour-informed molecular residual disease (MRD) detection

AUTHORIZED DISTRIBUTOR



Signatera™ Residual disease test (MRD)



# Signatera™ provides insight when current measures may be delaying answers to critical questions

## Who is this test for?

Individuals who have been diagnosed with solid tumours (e.g., CRC, breast, ovarian, lung, bladder, melanoma) and those diagnosed with cancer (solid tumours) being treated with immunotherapy, and are seeking answers to the following questions:

- > Is there cancer left in the body?
- > Is additional treatment beneficial?

## > Is the treatment working?

Signatera<sup>™</sup> is not currently recommended for leukemias, non-solid-mass lymphomas, and cancer behind the blood-brain barrier such as CNS tumours.



Signatera<sup>™</sup> is a tumourinformed test that detects/ quantifies ctDNA in patients diagnosed with a solid tumour



Reliable results from a single test, deeper insights with serial sampling

#### FROM A SINGLE TEST

#### **Residual disease present**

97% of MRD-positive patients with early-stage CRC will relapse without further treatment<sup>1,2</sup>

## $\bigcirc$

#### No evidence of residual disease

Only 12% of MRD-negative patients with early-stage CRC will relapse after surgery<sup>1</sup>

#### WITH SERIAL SAMPLING

#### **Actionable kinetics**

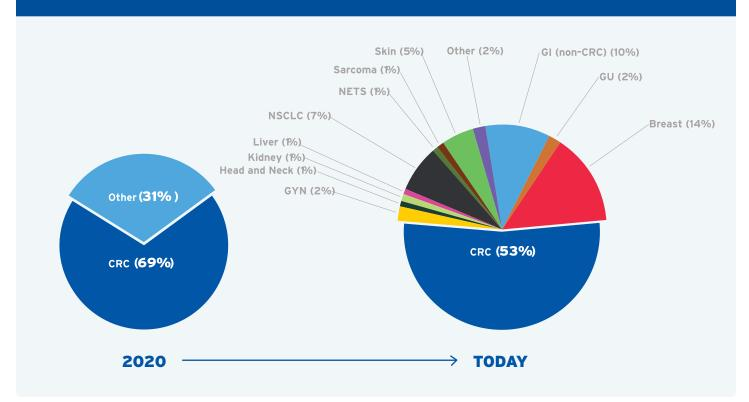
Know if disease burden is increasing or shrinking with trackable MTM values<sup>3</sup>

#### **Reduced recurrence risk**

Only 3% of patients with serial ctDNA negative results relapsed<sup>1</sup>

## Personalized approach, pan-cancer applicability

## **Broad Clinical Use<sup>2</sup>**



## **Clinically validated**

- > >25K Signatera tests conducted since launch<sup>2\*</sup>
- > An additional 3000+ patient cases published or presented at major congresses<sup>2</sup>

## Breakthrough designation from the FDA

Signatera is a tumour-informed approach, clinically validated across multiple tumour types/settings<sup>2</sup>



## Signatera delivers deeper knowledge across the treatment journey

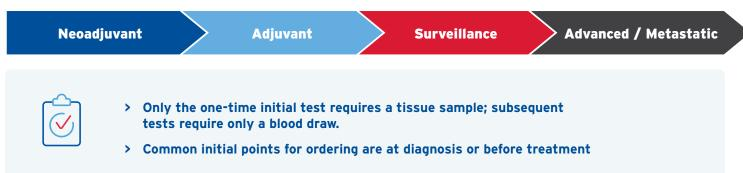
Neoad	ljuvant	Adjuvant	Surveillance	Advanced / Metastatic	
	1	2	3	4	
	SIGNATERA CLINIC	AL APPLICATIONS	WHY TUMOUR-INF	FORMED MRD?	
	Neoadjuvant respon	ise monitoring	-	Tailor neoadjuvant treatment or to patient's specific needs (e.g., rectal cancer TNT)	
2	Postsurgical MRD assessment			Identify patients who may or may not benefit from adjuvant therapy	
3	Recurrence monitoring			Triage indeterminate nodules; rule in/rule out disease recurrence	
4	Assess treatment effectiveness		ctDNA levels) to quic	Monitor ctDNA kinetics (increase or decrease in ctDNA levels) to quickly identify if there is any response to treatment	

**MTM** = mean tumour molecules (per mL of plasma)



## Signatera is a simple solution

### 1. Simple to order



## 2. Simple for MRD monitoring (Subsequent Test)



> Testing frequency may be based on timing of interventions (e.g., surgery, chemotherapy) and customized to patient needs.

## 3. Simple sampling



Resection or diagnostic biopsy obtained

from pathology (Initial Test only)



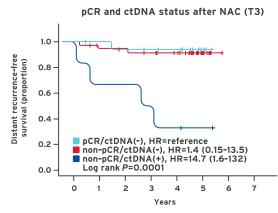


Initial Test and Subsequent Tests use a single blood draw from the clinic or a Lifelabs community location (ON/BC/SK)

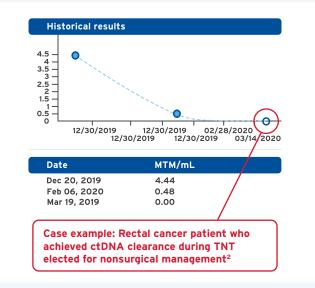
## Signatera is proven across treatment phases and tumour types

## 1. Neoadjuvant Response Monitoring

## Tailor neoadjuvant treatment based on MRD status (e.g., rectal cancer TNT)

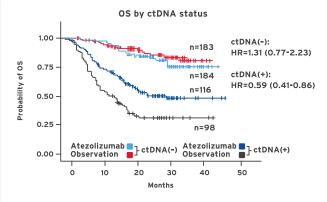


Breast cancer patients achieving ctDNA clearance but not pCR demonstrated similar risk of recurrence as those who achieved pCR<sup>4</sup>

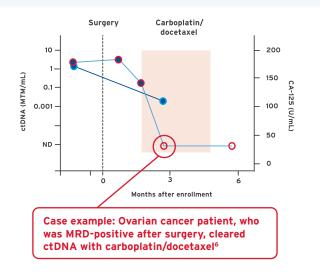


## 2. Postsurgical MRD Assessment

## Evaluate the need for adjuvant therapy by identifying risk of postsurgical relapse

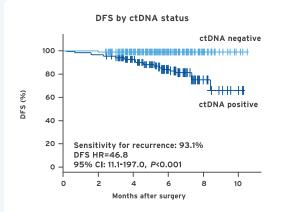


MIBC patients who were MRD-positive postsurgery derived treatment benefit with adjuvant therapy (OS HR=0.59). MRD-negative patients saw no improvement despite adjuvant treatment (OS HR=1.31)<sup>5</sup>

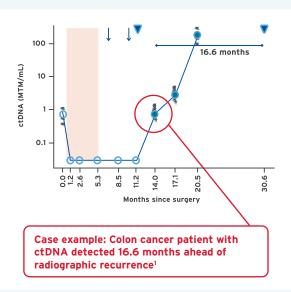


#### **3. Recurrence Monitoring**

## Triage indeterminate nodules; detect disease recurrence early while the tumour may still be resectable

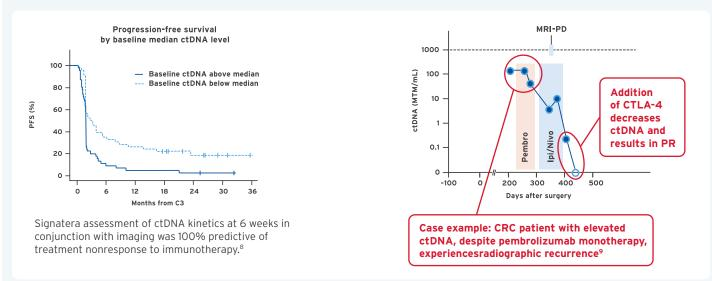


Signatera demonstrated 93% relapse sensitivity in a longitudinal analysis of more than 800 patients with colorectal cancer $^7$ 



### 4. Assess Treatment Effectiveness

## Identify patients who may not be responding to therapy, as well as exceptional responders who clear ctDNA



## Track ctDNA dynamics to enable longitudinal monitoring

> Signatera<sup>™</sup> reports presence/ absence of ctDNA and ctDNA quantity in terms of MTM/mL for longitudinal assessment



Signatera™ Negative

MTM/mL Not Detected Mean tumour molecules per mL is calculated based on the mean of ctDNA molecules detected per mL of the patient's plasma

# Historical Results

MTM = mean tumour molecules

## Knowledge at every step to support optimal patient care

Signatera™

Validated in >3000 patients Pan-cancer Able to track ctDNA kinetics Personalized Tumour informed Breakthrough designated by FDA



LifeLabs Genetics 175 Galaxy Blvd., Suite 105, Toronto, ON M9W 0C9 www.lifelabsgenetics.com/signatera **To place an order or learn more, contact our Genetics Team** Ask.Genetics@lifelabs.com 1-84-GENE HELP (1-844-363-4357)

CLIA=Clinical Laboratory Improvement Amendments; CRC=colorectal cancer; ctDNA=circulating tumour DNA; CTLA-4=cytotoxic T-lymphocyte antigen 4; DFS=disease-free survival; GI=gastrointestinal; GU=genitourinary; GYN=gynecological; IO=immuno-oncology; MIBC=muscle-invasive bladder cancer; MRD=molecular residual disease; MTM=mean number of tumour molecules; NAC=neoadjuvant chemotherapy; NETS=neuroendocrine tumours; NSCLC=non-small cell lung cancer; OS=overall survival; pCR=pathologic complete response; TNT=total neoadjuvant treatment.

References: 1. Reinert T, Henriksen TV, Christensen E, et al. Analysis of plasma cell-free DNA by ultradeep sequencing in patients with stages I to III colorectal cancer. JAMA Oncol. 2019;5(8):1124-1131. doi:10.1001/ jamaoncol.2019.0528 2. Natera. Data on file. 3. Henriksen TV, Tarazona N, Frydendahl A, et al. Circulating tumour DNA in stage III colorectal cancer, beyond minimal residual disease detection, towards assessment of adjuvant therapy efficacy and clinical behavior of recurrences. Clin Cancer Res. 2021. doi:10.1158/1078-0432.CCR-21-2404 4. Magbanua MJM, Swigart LB, Wu HT, et al. Circulating tumour DNA in neoadjuvant-treated breast cancer reflects response and survival. Ann Oncol. 2021;32(2):229-239. 5. Powles T, Assaf Z J, Davarpanah N, et al. ctDNA guiding adjuvant immunotherapy in urothelial carcinoma. Nature. 2021;595:432-437. 6. Chapman J, Pierson W, Smith McCune K, et al. Circulating tumour DNA predicts disease recurrence in ovarian cancer patients. Presented at: American Association of Cancer Research; April 9-14, 2021; Virtual. 7. Shirasu H, Taniguchi H, Watanabe J, et al. Monitoring molecular residual disease by circulating tumour DNA in resectable colorectal cancer: molecular subgroup analyses of a prospective observational study GALAXY in CIRCULATE-Japan. Presented at: ESMO World Congress on Gastrointestinal Cancer; June 30-July 3, 2021; Lugano, Switzerland; Virtual. 8. Bratman SV, Yang SYC, lafolla MAJ, et al. Personalized circulating tumour DNA analysis as a predictive biomarker in solid tumour patients treated with pembrolizumab. Nat Cancer. 2020;1:873-881. 9. Kasi P, Krainock M, Budde G, et al. Circulating tumour DNA (ctDNA) serial analysis during progression on PD-1 blockade and later CTLA-4 rescue in patients with mismatch repair-deficient metastatic colorectal cancer. Presented at: Society for Immunotherapy of ancer 35th Annual Meeting; November 9-14, 2020; Virtual.

AUTHORIZED DISTRIBUTOR





LifeLabs<sup>®</sup> is an authorized distributor of Natera's Signatera<sup>™</sup> in Canada. The content has not been reviewed by nor endorsed by Natera, Inc. LifeLabs is solely responsible for maintaining the content according to Natera partnership guidelines as well as all legal and regulatory requirements in Canada.

© 2023 Natera, Inc. All Rights Reserved.

Natera<sup>™</sup> is CAP accredited and ISO 13485 and CLIA certified. Natera<sup>™</sup> and Signatera<sup>™</sup> are trademarks of Natera Inc., are used with permission and comply with Natera<sup>™</sup> Branding Guidelines. LifeLabs Genetics is an authorized collector of Signatera<sup>™</sup> test samples and distributor of Signatera<sup>™</sup> test reports in Canada. Natera<sup>™</sup> and LifeLabs® respectively will exercise all reasonable skill and care in the collection, transportation, handling and analyzing of Signatera<sup>™</sup> test samples and production of Signatera<sup>™</sup> test reports but neither guarantee nor warrant the production of a particular test result or report. LifeLabs is a registered trademark and LifeLabs Genetics is a trademark of LifeLabs LP. LifeLabs LP © LifeLabs 2Q23.

**LyfeLabs** GENET**O**CS

LifeLabs Genetics Signatera™ Pan Cancer Brochure | VER 2 MAR 2023